INTRODUCTION

It is predicted that meat consumption will increase by 76% by the year 2050 [1] when the global human population will be about 9 billion [2]. Consumption of meat contributes largely to food-related deforestation [3] resulting in the rise of greenhouse emissions [4]. It is based on these evidence that Food and Agriculture Organization (FAO) encourages the consumption of edible insects especially in European countries where the practice is not popular. Other than the West, consumption of edible insects is widely accepted in many countries of the world [5] and is expected to increase by 47% between 2019 and 2026 [6]. Insects as micro-livestock [7] have seen an increased attention recently [2,8,9,10] and are being predicted to play a major role in the food supply systems in the years to come [10]. They are the most abundant species among all the animal species on earth [11] and provide a better sustainable animal protein source as their production demand for water [12], feed [13] and space [14] is less. They also generate less greenhouse gas emissions [15, 16] and waste [14] and contribute significantly to national and global food security [17].

FAO reported that eating insects promotes health, sustenance of the ecosystem and provides social and economic significance [2]. More than 1,900 insect species have been identified for consumption [2, 18, 19] by 3,071 ethnic groups in the world [20]. Insects that are frequently eaten worldwide include beetles, caterpillars, wasps, grasshoppers, ants, locusts, crickets, cicadas, leafhoppers, planthoppers, scale insects, flies, termites, dragonflies and true bugs [2, 21, 22]. However, little recognition of entomophagy is reported in the United States and some European countries due to perceived social norms [23].

Research shows that insect food plays a major role in the nutrition of many people in Asia, Africa and Latin America [24, 25]. About 250 species of insects are consumed in sub-Sahara Africa [14]. According to the report from Thailand [26], about one billion people in the world are malnourished and 98% of them are from Africa and Asia [27]. It is reported that insect-based foods are richer in proteins [24, 25, 28], mono and polyunsaturated fatty acids [29] and provide better alternative protein than livestock [30]. However, accepting insects as food source is often shrouded with insect neophobia [31]. Many individuals express discomfort during the initial consumption stage [32, 33]. Therefore, education [34] and familiarity of eating insects [35] are important for acceptance of entomophagy. Recent studies indicate that people accept insects as food because their consumption is positively correlated to friendly environment [36, 37, 38], food sustainability [36], higher nutrients composition [36] and health reasons [37]. In Africa, insects are widely consumed among many cultures. About 85% of the people in the Central African Republic [39], 91% in Botswana [14] and 70% in The Democratic Republic of Congo [40] eat insects as food. Policy makers, research scientists and International Organizations such as the United Nations started promoting diversification of food sources to curtail the difficulties of food production arising from climate change. Entomophagy was one of the main considerations [2].

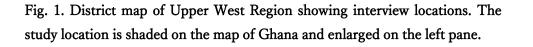
In Ghana the demand for meat as protein source has significantly increased in recent years. About 90% of meat protein is imported and this practice makes meat

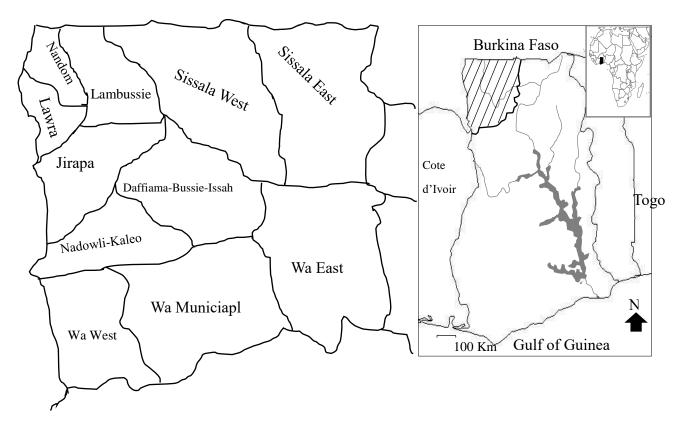
consumption unsustainable [41]. Insects food provides sustainable protein source for humans and animals [14, 42]. The Upper West Region is one of the smallest regions in Ghana with poor food security. As a result, many Non-governmental Organizations have concentrated projects whose scopes are on sustainable food production to ameliorate the nutrition situation. So far, no support on entomophagy is available, presumably because of lack of adequate information on insects consumption. Nine edible insects have been identified recently and eight of these are eaten in the Upper West region [43]. However, the studies concentrated on only two communities (Wa as urban and Yaala as rural) with two hundred respondents sampled from both communities. To look for alternative, relatively cheap and readily available sources of protein, we conducted a wider survey to identify the types of insects eaten, determine the factors that influence entomophagy and identify negative impressions toward entomophagy.

MATERIALS AND METHODS

Study location

The study was carried out in the Upper West region of Ghana. The region has eleven administrative districts located at the northwestern corner of Ghana with latitude 9.8°- 11.0° North and longitude 1.6°- 3.0° West. It is bounded by Burkina Faso to the North and West, to the East by Upper East and Northern Regions and to the South by Northern Region. The population size is 868,479 representing 2.8% of the national population [44]. The main languages are Dagaare, Waali and Sissala with each language having several dialects. Fifty-two communities across eleven districts in the Upper West Region were visited to administer questionnaire (Fig. 1). The communities visited included Mangu, Kambali, Zinpene, Sombo, Bamahu, Semii, Piisi, Nako, Kunfaabiala, SDD UBIDS, Kpongpaala, Konta, Zongo, Dondoli, Water Village, Teegberi (Wa Municipality), Duori, Jirapa and kunkyene-kpong (Jirapa Municipality), Kokoligue, Gozir, Gozir New Town (Nandom Municiaplity), Tumu College, Stadium, Mossi Zongo, Zumbugu (Sissala East), Sorbele, Fielmuo old market, Fielmuo new market (Sissala West), Lawra market (Lawra McCoy College, Municipality), Loho, Kaleo (Nandowli/Kaleo district), Daffiamah Zongo, Mission Area (Daffiamah-Bussie-Issa), Dorimon, Bieli, Naayiri, Buka, Tanina, Poyentanga, Maasi, Kuse, Bienye (Wa West), Chaggou, Bulenga (Wa East), Karni, Lambussie, Piina, Chebogo, Koro, Bognuo (Lambussie district).





Sample size calculation

The sample frame included all people of Upper West Region aged eighteen years and above (18+ years). The calculation was based on the 2010 population and housing census of Ghana where 361,009 people of Upper West region were aged above eighteen years. The sample size was calculated using the Slovin's formula which was recently used by Anankware JP, et al [43] as stated below.

n = N/1 + N(a2)

Where;

n = sample size, N = sample frame, 1 = constant, a2 = margin of error N = 361009, a = 0.03 (3% margin of error). Therefore; n = 361009/1+361009(0.032) = 1,108respondents

Data collection procedures

A cross-sectional survey was purposively conducted using a semi-structured questionnaire designed using KoboToolbox collect software and was selfadministered. During the face-to-face (FTF) interview, the communities were randomly selected in each district by simple ballot method. Names of communities and seasonality of insects were given by key informants and with the help of Google map. The respondents were natives of the Upper West region and non-natives who have settled permanently, raised families and could speak one or more of the native languages in the region. The questionnaire administration and direct observation of insects in the field lasted from February to July, 2021. Insects in season were directly observed in the field and photos taken by the researchers. Only five insects could be

seen and observed in the field during the study. Information on their demographic characteristics, types of insects and factors influencing their consumption was collected. A total of 802 respondents answered the questionnaire representing 72% of the sample size. The researchers could not get the required sample size because we could not get to all the communities in the rainy season and some of the people were unwilling to answer the questionnaire. During the FTF interview, questions were translated to the main local languages (Dagaare, Sissali and Waali) for respondents who could not speak or write English Language. Responses were then entered into the questionnaire in English language for data processing.

Statistical analysis

The data was exported to Microsoft Excel 2013, merged and cleaned to 743 valid respondents. It was then coded and analyzed using Statistical Package for Social Sciences (SPSS) version 16.0 for Windows. Both descriptive and inferential statistics were performed to describe the characteristics of the sample and make predictions, respectively. Microsoft Excel 2013 was used to generate graphs.

RESULTS

Demographic characteristics of respondents

Respondents in this study were analyzed based on their socio-economic characteristics such as age, home district, religion, marital status, number of dependents, education, primary occupation and ethnicity (Table 1). The mean age 35.81 years with standard deviation of 4.39. Eighty three percent (83%) of respondents were below the age of 60. Majority of the respondents were from the Wa municipal (21.8%), the capital town of the Upper West Region while the least number of respondents were from Daffiamah-Bussie-Issah (2.3%). In terms of religion, christians were the majority (59%). Most respondents were married (60.7%). About 72% of respondents had less than five dependents while 78% had formal education from basic to tertiary level. The primary occupation for most respondents (30.7%). Majority of the respondents were Dagaaba (67%) while other minor ethnic settlers such as Fulani, Frafra and Kasena altogether constituted 1.5%.

Table 1. Demographic characteristics ofrespondents (n = 783)

Variable	Respondents	Percent	
		(%)	
	20's	10.9	
	30's	33.5	
Age Group	40's	24.5	
(Years)	50's	13.9	
	60's	8.8	
	70's	8.4	
M(SD)	35.81 (14.39)	-	
	Wa East	8.6	
	Sissala West	7.7	
	Sissala East	5.2	
Home District	Wa West	20.2	
	Nandowli-kaleo	7.7	
	Lambussie	5.5	
	Nandom Municipal	11.0	
	Jirapa Municipal	4.0	
	Lawra Municipal	6.0	
	Dafiamah-Bussie-	2.3	
	Issah		

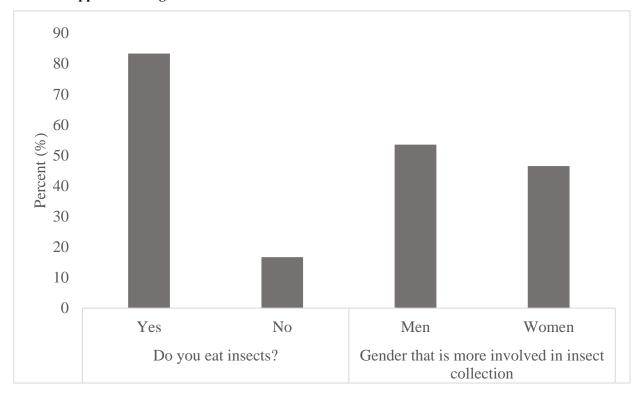
	Wa Municipal	21.8
	Christianity	59.3
Religion	Muslim	38.0
	Traditional	2.7
	Single	34.7
	Married	60.7
Marital status	Separated	1.1
	Divorced	0.3
	Widowed	3.2
	<5	71.8
Dependents	5 - 10	22.5
	>10	5.7
	None	22.3
Educational	Basic Education	27.3
Qualification	Senior High School	19.9
	Tertiary Education	30.5
	Farmer	30.7
	Educator	11.1
	Researcher	1.8
Occupation	Student	19.7
	Unemployed	15.3
	Self employed	10.2
	Other	11.2
	Dagaaba	66.5
	Sissala	6.4
	Waala	23.8
Ethnicity	Moshi	1.8
	Fulani	1.0
	Frafra	0.4
	Kasena	0.1

M(SD)=mean age and standard deviation

Acceptance of insects as food and the gender that is more involved in insect collection in the Upper West Region of Ghana

Figure 2 shows the acceptance of insects as food as well as the gender that is more involved in collecting insects by people in the Upper West Region of Ghana. About 83% of the respondents accepted insects as food while about 54% of total respondents being men were more involved in insect collection.

Fig. 2: Acceptance of insects as food and the gender that is more involved in insect collection in the Upper West Region of Ghana.



Factors influencing consumption of insects

I eat insects due to hunger 4.71 2.09

Table 2 shows the factors that influenced acceptance of entomophagy on a Seven-point Likert scale from 1 = strongly agree to 7 = strongly disagree in the Upper West Region of Ghana. The means and standard deviations were calculated for the variables measured. Theses variables with means (M) and standard deviations (SD) included 'it is convenient eating insects' (M=2.53; SD=1.52), 'insect foods are natural' (M=1.74; SD=0.68), 'my culture accepts edible insects' (M=2.01; SD=0.97), 'I have experience of eating insects' (M=1.99; SD=1.23), 'nutrients are higher in insect foods' (M=2.73; SD=1.62), 'insect foods are medicinal' (M=2.28; SD=1.38), 'it is pleasurable eating insects food' (M=2.66; SD=1.60) which are lower than the overall mean of 2.99; SD = 1.63. Variables such as 'insect foods make the environment safer (M=3.71; SD=1.94), 'it is easier collecting insects (M=4.13; SD=2.07) and 'I eat insects due to hunger' (M=4.71; SD=2.09) had their means greater than the overall mean.

Table 2. Factors influencing consumption ofinsects (n = 652)

Factor	Mean	SD					
Insect foods are natural	1.74	0.68					
I have experience of eating	1.99	1.23					
insects							
My culture accepts edible	2.01	0.97					
insects							
Insect foods are medicinal	2.28	1.38					
It is convenient eating insects	2.53	1.52					
It is pleasurable eating insects	2.66	1.60					
Nutrients are higher in insect	2.73	1.62					
foods							
Insect foods make the	3.71	1.94					
environment safer							
It is easier collecting insects	4.13	2.07					
I eat insects due to hunger	4.71	2.09					

Note: Overall mean (M) = 2.99 and overall Standard deviation (SD) = 1.63; 1 = stronglyagree; 2 = agree; 3 = slightly agree; 4 = neutral; 5 = slightly disagree; 6 = disagree; 7 = stronglydisagree

Negative impressions for eating insects as food

Table 3 shows the negative impressions that consumers complained of as being made by those who did not accept insects as food. Majority of the respondents (57.7%) did not complain of any negative impressions from their colleagues for consuming insects. Some respondents had more than one negative impressions (53.1%). Some of the negative impressions include 'insect food is strange to eat' (17.4%), 'insect food is for the poor' (10.2%), 'insect food is poisonous' (8.9%), 'I fear to eat insect food' (6.2%), 'I will have low public image for eating insect food' (3.0%) and 'my culture does not accept insects as food' (1.6%).

Table 3. Reasons for negative impressions for consuming insects based on 276 responses

Negative impressions	Frequency	Percent		
from non- consuming		(%)		
colleagues				
No	376	57.7		
Yes	276	42.3		
Reasons for Yes				
(multiple responses n =				
305)				
Insect food is strange to	52	17.4		
eat				
Insect food is for the poor	31	10.2		
Insect food is poisonous	27	8.9		
I fear to eat insect food	19	6.2		
I will have low public	9	3.0		
image for eating insect				
food				
Cultural barrier	5	1.6		
More than one negative	162	53.1		
impressions				

Table 4 show the types of insects that are consumed by the respondents. In this study, six edible insects and one arachnid have been identified including the bee larvae. Bee larvae were the most consumed (59.2%) in this study. The next most consumed insect was the shea tree caterpillars (42.0%) followed by cattle ticks (34.8%) which are arachnids and termites (26.7%). Palm weevil was the least consumed insect (0.3%). Plate 1 shows some of the insects and arachnid eaten by respondents.

Table 4. Types of insects/arachnids eaten byrespondents based on 652 responses

Insect/Arachnid	Frequency	Percent		
Bee larvae (a)	386	59.2		
Shea tree	274	42.0		
caterpillars (b)				
Cattle ticks /	227	34.8		
arachnid (c)				
Termites (d)	174	26.7		
Crickets (e)	16	2.5		
Locust (f)	12	1.8		
Palm weevil	2	0.3		
larvae (g)				

Multiple responses (n = 1,091). Photos (a) to (g) are shown in Fig. 3.




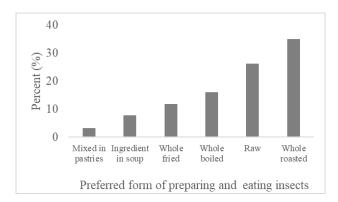
Plate 1. Some edible insects and arachnid eaten in the Upper West Region of Ghana

Labels a to g correspond to the labels in Table 4. Source: Field photos taken by researchers (caterpillars, cattle ticks, termites, crickets and locust), 2021; photo of bee larvae is by bugsfeed.com (https://www.mapotic.com/worlds-scariestfoods/111997-grilled-bee-honeycomb-with-larvae, accessed on 25th October, 2022); photo of palm weevil larvae is by Anankware JP, et al, [43].

Preferred form of preparing and eating insects (n = 652)

Figure 4 illustrates the preferred form of preparing and eating insects by respondents. Majority (39.9%) of respondents preferred roasted insects, followed by raw insects (26.2%). About 16% of the respondents preferred whole boiled insects followed by whole fried (11.8%) and using insects as ingredients in soup (7.8%). The least preferred form of preparing and eating insects is to use it in pastries (3.2%).

Fig. 4. Preferred form of preparing and eating insects



Socio-economic variables influencing whether people eat insects or not

Table 5 shows the results of binary logit regression model with the estimated logistic regression estimates (β), standard errors (S.E.), Wald values and significance levels (ρ). Socio-economic predictors such as number of dependents, educational level, primary occupation, marital status, religion and ethnicity were not significant determinants of insects consumption at (p <0.05). They were therefore removed from the set of predictors. There was 83.3% correct prediction and Nagelkerke R2 was 18.0%. The Hosmer and Lemeshow Test value (0.112) was not significant and thus suggesting a good model fit for the data.

Fig. 4. Preferred form of preparing and eating insects

Variable	В	S.E.	Wald	Sig.	Exp
					(B)
Age of				<0	0.0
respondents	-0.069	0.010	46.864	<0.	0.9
(continuous)				001	33
Gender of	0.077	0.204	22.510	<0.	0.3
respondents	-0.966	0.204	22.510	001	81
Constant	1 167	0.229	10 474	<0.	3.1
	1.157	0.328	12.474	001	80

Goodness of fit statistics:

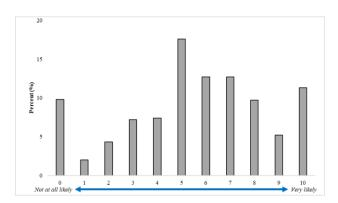
-2log likelihood ratio = 618.731; Hosmer and Lemeshow Test = 0.112

% Correct predictions = 83.3%; Nagelkerke R2 =18.0%

Recommending insect food to other people

Figure 5 shows how likely insect consumers would recommend insect food to other people on a ranking scale where 0 = not likely at all and 10 = extremely likely. About 52% of the respondents above point-five on the scale would very likely recommend insect food to other people.





DISCUSSION

The results of this study have useful information on entomophagy and alternative protein supply for the Ghanaian people. The age group was generally young with majority of them below the age of 60 years which is the retiring age for Civil Service and Public Service workers in Ghana. This finding on age group agrees with a report of insects' consumers in Ghana [43]. Majority of the respondents were from the Wa municipal which is the capital town of the Upper West Region while the least number of respondents were from Daffiamah-Bussie-Issah which is the youngest district in the region. Christians were the majority which is consistent with the 2020 population census of Ghana [44]. Most respondents were married and majority of respondents had less than five dependents. Greater number of respondents had formal education from basic to tertiary level. Similar results on education have been found on insects' consumers in Ghana [43]. The primary occupation for most respondents was farming which is contrary to the findings by Anankware JP, et al [43]. In this study, majority of the respondents were Dagaaba while Fulani, Frafra and Kasena constituted minor ethnic settlers.

Acceptance of insects as food and the gender that is more involved in insect collection in the Upper West Region of Ghana were graphed in Figure 2. The result shows that insects could easily be promoted as an alternative protein source. The respondents indicated that men were more involved in the collection of insects than women. This may be due to the inclusion of bee larvae which is harvested mainly by men. Analyses on the means of 'it is convenient eating insects', 'insect foods are natural', 'my culture accepts edible insects', 'I have experience of eating insects', 'nutrients are higher in insect foods', 'insect foods are medicinal', and 'it is pleasurable eating insects food' on the Seven-Point Likert revealed lower means values than the overall mean value and therefore were the influential factors for the consumption of insects. Majority of respondents agreed that insect food is natural and therefore would eat it if available which corroborates a previous study [45]. Many naturalists agree that insects eat leaves and grasses and therefore are non-poisonous [46, 47]. This assertion is wrongly perceived since evidence of pesticides residues, bacterial and fungal contamination have been reported [46]. All the same, consumers will accept and patronize insect foods when they perceive naturalness in them [45,48]. Entomophagy has been a long traditional practice in Africa, Asia and Central America [14]. However, insect consumption has not been culturally accepted in many European countries [45, 49, 50, 51, 52]. In this study, culture plays a vital role for the acceptance of insects as food. Paoletti MG [53] and Choo J [54] reported that entomophagy is mainly practiced by the indigenous tribes in Africa, parts of Asia and the Americas. A study by on the purpose of insect husbandry or insect harvesting [43] on the purpose of insect husbandry or insect harvesting showed that many Ghanaians would practice insect husbandry or harvest them mainly for protein because it is culturally accepted as food. Familiarity of eating insects is a factor for acceptance of consumption [52, 55]. Thus, people who have had experience of eating insects are more likely to accept them as food, which

corroborates the findings of this study. There is enormous literature on the nutritional content of insect food. Studies show that insects contain higher nutrients composition [2, 36, 39, 56, 57, 58, 59] and health benefits [14, 37]. Insect consumers in Brazil and Colombia have revealed that insects have some medicinal properties apart from consuming them as food [60]. In Ghana, a similar reason has been reported by Anankware JP, et al [43]. Insects like locust, crickets and grasshoppers have been found to contain medicinal compounds such as sterol which can help eliminate bad fat and cancers in humans [61]. Although some studies have shown that entomophagy is associated with friendly environment [11, 15, 36, 37, 58, 63, 64] and hunger or starvation [69], such findings are contrary to the results of the current study. Also, respondents did not agree that collection of insects is easy. This may be due to the small size of insects requiring a lot of time to gather or harvest them. This finding agrees with that of Gahukar RT [46] who found that the small size of insects makes it difficult to collect and process.

The study was also analyzed to determine negative impressions for eating insect foods among respondents. Though majority according to the result did not receive negative impressions for consuming insects, about 43% of respondents had some negative impressions for consuming insects. Some of the negative impressions include 'insect food is strange to eat', 'insect food is for the poor', 'insect food is poisonous', 'I fear to eat insect food', 'I will have low public image for eating insect food' and 'my culture does not accept insects as food'. Also, about 53% of the respondents had more than one negative impressions for consuming insect foods. Insect neophobia (the fear of eating insects) has been reported in several studies [38]. As stated by Deroy O et al, [70], acceptability of insects as food is largely based on perceptions. Therefore, one way of encouraging acceptability of entomophagy is to reduce the individual negative attitudes toward insect consumption [71].

According to the several reports [2, 21, 22], insects that are frequently eaten worldwide include beetles, caterpillars, wasps, grasshoppers, ants, locusts, crickets, cicadas, leafhoppers, planthoppers, scale insects, flies, termites, dragonflies and true bugs. Nine edible insects (beetle larvae, termite, grasshopper, shea tree caterpillar, palm weevil larva, ground cricket, house cricket, field cricket and locust) have been identified recently in Ghana and all except beetle larvae can be found in the Upper West Region [43]. Bee larvae were not considered as insects in their study. The large consumption of bee larvae (honey brood) maybe due to the enormous nutritional and medicinal properties in honey and honey brood which is corroborated by several studies. Honey brood contains several minerals, essential amino acids and the B-vitamins [72]. The medicinal properties of bee products include stress reduction, reduction of body weakness, improvement of sleep [73] and the ability to function as an antiemetic [74]. The minimal consumption of palm weevil in this study is at variance with a study by Anankware [43] who found that the most consumed insects among Ghanaians is the palm weevil. This may be due to limited geographical distribution for this insect since it inhabits the palm tree mostly found in the southern parts of Ghana.

The result in Figure 4 shows that eating insects raw is the second most preferred form of preparing and eating insects. The preference for the raw insects may be due to the inclusion of honey brood which is always eaten raw. The least preferred form of preparing and eating insects is to use it in pastries. Boiled, fried, raw and roasted insects are usually fully visible after preparation and serving. Tan HSG et al, [75] showed three different ways of serving insects. These included serving whole insects (fully visible), mixing with other food (partially visible) and used as ingredients in food (invisible). The result of this study corroborates that of Kennedy OP [76] who posited that majority of people who eat insects prefer them whole. The finding however opposes those of two reports [45, 77] which showed that many consumers would prefer insects as mixed ingredients to partially or visibly served insects.

The result of the binary estimation shows that the log odd of younger people eating insects is lower than older people. This result supports the findings of Dupont J [78] who posited that older people are more willing to accept insect-based food than younger people. This finding contradicts the results of Tan HSG [75] and Verbeke W [79] who observed that young people are more inquisitive to try new food such as insects than older people. Female was coded as the reference variable for gender and the result shows that males eat more insects than females. Based on the log odd ratios, the chance of males accepting insects as food was 61.9% compared to their female counterparts. This finding contradicts Muhammad R [80] who found that females were less insect neophobic and easily accept them as food than males. The result however supports the finding of the findings of Orkusz et al [81] indicating that the chance of men accepting insects in the diet was 92.0% than females.

The ten-point ranking scale for how likely respondents would recommend insect food to other people generally suggest that majority of respondents were very likely to tell other people to consume insects as food.

CONCLUSION

Entomophagy is a traditional dietary practice among all the ethnic groups in the Upper West Region. Six insects and one arachnid were identified as food sources in the region. Many factors influenced the consumption of insects in the region. The major factors were convenience of eating insects, the naturalness of insects, cultural acceptability, experience of eating insects, nutrients quality, medicinal characteristics of insects and the pleasure enjoyed from eating insects. Despite the fact that entomophagy is a traditional dietary practice in the region, consumers still receive negative impressions from non-consumers. The findings of this study provide useful information for governments, researchers and Non-governmental Organizations who are interested in nutrients diversity projects in the Upper West Region.

Limitation of the study

The study used a non-probabilistic sampling method which makes it difficult to generalize the results. Also, the study was limited by lack of studies on edible insects in North-western Ghana apart from Anankware JP [43] who also limited their study to only two communities.

Conflict of interest

The authors of this study declare that there is no conflict of interest on this study with any organization.

Acknowledgement

We would like to thank the respondents who participated in this survey for their cooperation. This study was financially supported by Ajinomoto Foundation AIN program to GIfT.

Appendix: QUESTIONNAIRE

Title: An exploration study of entomophagy in North-Western Ghana for alternative and sustainable protein supply

The researchers kindly request that you complete this questionnaire regarding the types of insects you eat, factors that influence your consumption for edible insects and negative impressions for consuming insects. The data provided will be held confidential by the researchers. Your responses will be used for academic purposes only. This survey will take you less than ten minutes to answer.

Sincerely, Titus S.S. Dery **0207452002 / 0246856786**

SECTION A

Personal details of respondents (please tick where appropriate).

A. Demographics of respondents

- 1. Gender 1=Male 2=Female
- 2. Age.....
- 3. Ethnicity.....
- 4. Home district in Upper West Region.....
- 5. Religion 1=Christianity 2=Muslim 3=Traditional 4=other (specify)
- 6. Marital status 1=single
 2=married
 3=separated
 4=divorced
 5=widowed
- 7. Number of
 - dependents.....
- 8. Level of education

1=none 2=basic

- ---- -

3=senior high

4=tertiary

How best would you describe your occupation

1=farmer
2=educator
3=researcher
4=unemployed
5=student
6=self employed

B. Insect consumption experience

9. Do you eat any kind of edible insects

such as termites, bees larvae, caterpillar, cow ticks etc.?

1 = yes

- 2 = no
- 10. What best describes your preferred form
 - of eating insects
 - 1=Whole boiled
 - 2=mixed with flour products
 - 3=as an ingredient in soup
 - 4=raw
 - 5=whole fried
 - 6=whole roasted

C. Factors influencing entomophagy

On a 7 point Likert scale, what best describes

1=strongly agree	1	2	3	4	5	6	7
2=agree 3=slightly							
agree 4=neutral							
5=slightly disagree							
6=disagree							
7=strongly disagree							
1. I accept insects food							
because it has higher							
nutrients							
2. I accept insect foods							
because some are							
medicinal							
3. I accept insects food							
because they are natural							
food							
4. I good experience of							
eating insect food							
5. I eat insects food							

because my culture eats				
it				
6. I eat insects food				
because it has a				
pleasant taste				
7. I eat insect food				
because of hunger due				
to poverty				
8. I eat insect food				
because it is easier to				
collect				
9. I eat insect food				
because it is convenient				
10. I eat insects food				
because it makes the				
environment safer				

 Which gender is more involved in the collection of insects in your community?

1=women 2=men

2. Do you have negative impressions from people for you eating insects?

1=yes

2=no

 What are the reasons for the negative impressions from people in question 13?
 1=insect food is for the poor

2=insects food is strange to eat

3=insect food is poisonous

4=I will have low public image

5=cultural barrier

6=I fear to eat insect food

4. List the kinds of insects you

consume.....

.

On a scale of 0 to 10, how likely is it that you would recommend insects food to a friend or colleague, where

— 16 —

0=Not	1	2	3	4	5	6	7	8	9	10=
at all										Very
likely										likely

0 is "Not at all likely" and 10 is "Very likely"?

Thank you very much for your time

REFERENCES

- Alexandratos N, Bruinsma J. World agriculture towards 2030/2050: The 2012 revision. Rome, FAO, 2012; ESA Working paper No. 12-03.
- Food and Agriculture Organization of the United Nations: Insects for food and feed;
 2012. Corporate Document Repository, Food and Agriculture Organization of United Nations, Rome.
- Erb KH, Lauk K, Kastner T, Mayer A, Theurl MC, Haberl H. Exploring the biophysical option space for feeding the world without deforestation, Nature Communications. 2016;7:11382.

https://doi.org/10.1038/ncomms11382

- Ranganathan J, Waite R. Sustainable diets and what you need to know [internet]. 2016 [cited 2021 July 16]. Available from: www.wri.org/blog/2016/04/sustainable-dietswhat-you-need-know-12-charts
- Mason JB, Rchard B, Sarah LB, et al. Fostering strategies to expand the consumption of edible insects: the value of a tripartite coalition between academia, industry, and government. Curr Dev Nutr.

2018; 15:2(8): nzy056. doi: 10.1093/cdn/nzy056

- Ahuja K, Mamtani K. Edible Insects Market size to exceed \$1.5 bn by 2026. Global Market Insights Inc. [internet]. 2021 [cited 2021 October 4]. Available from: www.gminsights.com/pressrelease/edibleinsects-market
- Hardouin J. Insect breeding for economic or nutritive uses -Minilivestock and B.E.D.I.M., Notes fauniques de Gembloux. 2003; 50:15-25.
- Premalatha M, Abbasi T, Abbasi T, Abbasi SA. Energy-efficient food production to reduce global warming and eco-degradation: The use of edible insects. Renewable and Sustainable Energy Rev. 2011; 15:4357-4360. https://doi.org/10.1016/j.rser.2011.07.115
- Chae J, Kurokawa K, So Y, et al. Purification, and characterization of tenecin 4, a new anti-gramnegativebacterial peptide, from the beetle Tenebrio molitor. Dev Comp Immunol. 2012; 36(3):540-6. https://doi.org/10.1016/j.dci.2011.09.010
- Van Huis A, Dunkel FV. Edible insects: a neglected and promising food source. In Nadathur SR, Wanasundara JPD, Scanlin L. editors. Sustainable protein sources. Elsevier Inc., Amsterdam, The Netherlands. 2017. p. 341-355. <u>https://doi.org/10.1016/b978-0-12-802778-3.00021-4</u>
- Van Huis A. Potential of Insects as Food and Feed in Assuring Food Security. Annual Review of Entomology. 2013; 58, 563-583.

- Miglietta PP, De Leo F, Ruberti M, Massari S. Mealworms for food: A water footprint perspective, Water. 2015;7(11):6190–203. <u>https://doi.org/10.3390/w7116190</u>
- Collavo A, Glew RH, Huang YS, Chuang LT, Bosse R, Paoletti MG. House cricket smallscale farming. In: M. G. Paoletti editors. Ecological Implications of Minilivestock: Potential of Insects, Rodents, Frogs and Snails, New Hampshire: Science Publishers. 2005; P. 519–44.

https://doi.org/10.1201/9781482294439-33

- 14. Van Huis A, Van Itterbeeck J, Klunder H, Mertens E, Halloran A, Muir G, Vantomme P. Edible Insects: Future Prospects for Food and Feed Security; Food and Agriculture Organization of the United Nations (FAO): Rome, Italy; (FAO). 2013; pp.60-4; FAO Forestry paper No. 171
- 15. Oonincx DG, van Itterbeeck J, Heetkamp MJ, van den Brand H, van Loon JJ, van Huis A. An exploration on greenhouse gas and ammonia production by insect species suitable for animal or human consumption. PLoS One. 2010; 5(12); e14445. https://doi.org/10.1371/journal.pone.0014445
- Yates-Doerr E. 'The world in a box? Food Security, Edible Insects, and "One World, One Health" collaboration. Social Science & Medicine. 2015; 129:106–12. https://doi.org/10.1016/j.socscimed.2014.06.0 20
- FAO, IFAD, UNICEF, WFP, WHO. The State of Food Security and Nutrition in the

World. 2021. Transforming food systems for food security, improved nutrition and affordable healthy diets for all. Rome, FAO. 2021. https://doi.org/10.4060/cb4474en

- Halloran A, Flore R, Vantomme P, Roos N. Edible insects in sustainable food systems. London, United Kingdom: Springer. 2018; 147-159. https://doi.org/10.1007/978-3-319-74011-9
- Kim TK, Yong HI, Kim YBH, Kim W, Choi YS. Edible insects as a protein source: a review of public perception, processing technology, and research trends. Food Sci. Anim. Resour. 2019; 39:521–540. <u>https://doi.org/10.5851/kosfa.2019.e53</u>
- 20. Ramos-Elorduy J. Anthropo-entomophagy: Cultures, evolution and sustainability. Entomol. Res. 2009; 39(5); 271–288. https://doi.org/10.1111/j.1748-5967.2009.00238.x.
- 21. Van Huis A. Edible insects are the future? Proceedings of the Nutrition Society.
 2016;75(3); 294–305. https://doi.org/10.1017/S0029665116000069
- 22. Olarewaju TO, Orumwense LA, Oke OS, Idowu AB, Adeboye TE. Assessment of knowledge on functional values of edible insects in peri urban communities of Ijebu Ode Local Government Area, Ogun State Nigeria. Agro-Science. 2020;19(4):1-5.4. https://doi.org/10.4314/as.v19i4.1
- 23. Jensen NH, Lieberoth A. We will eat disgusting foods together— evidence of the normative basis of Western entomophagy-

disgust from an insect tasting. Food Qual. Prefer. 2019; 72:109–115. https://doi.org/10.1016/j.foodqual.2018.08.01 2

- Banjo AD, Lawal OA, Songonuga E.A. The nutritional value of fourteen species of edible insects in southwestern Nigeria. Afr. J. Biotechnol. 2006, 5, 298–301.
- 25. Durst PB, Johnson DV, Leslie RN, Shono K.
 Edible Forest insects: Humans bites back. In Proceedings of the Workshop on Asia-Pacific Resources and Their Potential for Development, Chiang Mai, Thailand. 2008; 19–21
- 26. Durst PB, Johnson DV, Robin NL, Kenichi S. Forest insects as food: humans bite back.
 Food and Agriculture Organization of the United Nations Regional Office for Asia and the Pacific Bangkok, Thailand. 2010. https://doi.org/10.1007/s10841-010-9357-4
- 27. Lavalette M. Les insectes: une nouvelle source en proteins pour l'alimentation humaine. France: Thèse de doctorat, Université de Lorraine. 2013; 88.
- 28. Payne CLR, Scarborough P, Rayner M, Nonaka K. Are edible insects more or less 'healthy' than commonly consumed meats? A comparison using two nutrient profiling models developed to combat over-and undernutrition. Eur. J. Clin. Nutr. 2016; 70, 285–291.
- Zielinska E, Baraniak B, Karas M, Rybczynska K, Jakubczyk A. Selected species of edible insects as a source of

nutrient composition. Food Res. Int. 2015; 77:460–466.

- 30. Poma G, Cuykx M, Amato E, Calaprice C, Focant JF, Covaci A. Evaluation of hazardous chemicals in edible insects and insect-based food intended for human consumption. Food Chem. Toxicol. 2017; 100:70–79.
- 31. Piha S, Pohjanheimo T, Anu LU, Zuzana K, Tobias O. The effects of consumer knowledge on the willingness to buy insect food: An exploratory cross-regional study in Northern and Central Europe. Food Qual. Prefer. 2018; 70:1–10. https://doi.org/10.1016/j.foodqual.2016.12.00 6
- 32. La Barbera F, Amato FM, Grunert K. Understanding Westerners' disgust for the eating of insects: the role of food neophobia and implicit associations. Food Qual Prefer. 2018; 64:120–125. https://doi.org/10.1016/j.foodqual.2017.10.00
 - 2
- 33. Schlup Y, Brunner T. Prospects for insects as food in Switzerland: a tobit regression. Food Qual Prefer. 2018; 64:37–46.
 <u>https://doi.org/10.1016/j.foodqual</u>.2017.10.01 0
- 34. Hunts HJ, Dunkel FV, Thienes MJ, Carnegie NB. Gatekeepers in the food industry: acceptability of edible insects. J Insects Food Feed. 2019; 6(3):1–14 https://doi.org/10.3920/jiff2018.0045.
- Woolf E, Zhu Y, Emory K, Zhao L, Liu C.
 Willingness to consume insect-containing

foods: a survey in the United States. LWT – Food Sci. Technol. 2018; 102:100–105. https://doi.org/10.1016/j.lwt.2018.12.010

36. Menozzi D, Sogari G, Veneziani M, Simoni E. Mora C. Eating novel foods: An application of the theory of planned behaviour to predict the consumption of an insect-based product, Food Qual. Prefer. 2017; 59:27–34. https://doi.org/10.1016/j.foodqual.2017.02.00

1

37. Hartmann C, Ruby MB, Schmidt P, Siegrist
M. Brave, health conscious and environmentally friendly: Positive impressions of insect food product consumers. Food Qual Prefer. 2018; 68:64– 71.

https://doi.org/10.1016/j.foodqual.2018.02.00
1

- 38. Mancini S, Sogari G, Menozzi D, Nuvoloni R, Torracca B, Moruzzo R, Paci G. Factors predicting the intention of eating an insectbased product. Foods. 2018; 8(7):270. https://doi.org/10.3390/foods8070270
- 39. N'gasse G. Contribution des chenilles/larves comestibles à la réduction de l'insécurité alimentaire en République Centrafricaine.
 Produits forestiers non ligneux, Document de Travail. Programme des produits forestiers non ligneux de la FAO, 2003.
- Moussa JB. Les chenilles comestibles de la République du Congo: Intérêt alimentaire et circuits de commercialisation, cas de

Brazzaville; 2002. Rapport de Consultation. 91-94.

- 41. Kenis M, Hien K. Prospects and constraints for the use of insects as human food and animal feed in West Africa. Book of Abstracts of Conference on Insects to Feed The World, The Netherlands 14-17 May 2014 https://doi.org/10.3920/jiff2015.x005a
- 42. Anankware PJ, Obeng-Ofori D, Osekre EA. Neglected and underutilized insect species for nutrition and health. In: International Conference on Neglected and Underutilized Species for a Food-Secure Africa. Accra, Ghana. 2013; 27-29.
- 43. Anankware JP, Osekre AO, Obeng-Ofori, Khamala MC. Identification and classification of common edible insects in Ghana. Int J Entomol. Research. 2016; 1(5):33-39.
- Ghana Statistical Service. National Analytical Report. 2020 Population & Housing Census, published by the Government of Ghana.
- 45. Lensvelt E, SteenBekkers L. Exploring Consumer Acceptance of Entomophagy: A Survey and Experiment in Australia and the Netherlands. Ecol Food Nutr. 2014; 53, 543-561.
- 46. Gahukar RT. Int J Trop. Insect Science. 2011;
 31, No. 3, 129–144,
 doi:10.1017/S1742758411000257 q icipe
 2011
- Zhou JX. Health food derived from silkworm pupae approved. Food Information and Technology 2004; 4:64.

- Siegrist, M. Factors Influencing Public Acceptance of Innovative Food Technologies and Products. Trends in Food Science and Technology 2008 19(1), 603-608.
- 49. Yen AL. Edible insects and other invertebrates in Australia: Future prospects. In Forest insects as food: Humans bite back 2010. Proceedings of a workshop on Asia-Pacific resources and their potential for development, ed. P. B. Durst, D. V. Johnson, R. N. Leslie, and K. Shono, 65–84. Bangkok, Thailand: FAO Regional Office for Asia and the Pacific.
- Mlcek J, Rop O, Borkovcova M, Bednarova MA. Comprehensive look at the possibilities of edible insects as food in Europe – a review. Pol J Food Nutr Sci. 2014; 64 (3), 147–157 (http://doi.org/10.2478/v10222-012-0099-8).
- 51. Sogari G, Vantomme P. A tavola con gli insetti. Mattioli, Fidenza. 2014, 1885.
- 52. Tan HSG, Fischer ARH, Tinchan P, Stieger M, Steenbekkers LPA, van Trijp HCM.
 Insects as food: exploring cultural exposure and individual experience as determinants of acceptance. Food Qual Prefer. 2015; 42:78–89. <u>http://doi.org/10.</u>

1016/j.foodqual.2015.01.013

53. Paoletti MG. Edible invertebrates among Amazonian Indians: A critical review of disappearing knowledge. Environment, Development and Sustainability. 2000; 2, n.3-4, 195-225.

https://doi.org/10.1201/9781482294439-21

- 54. Choo J, Zent EL, Beryl BS. The Importance of Traditional Ecological Knowledge for Palm-weevil Cultivation in the Venezuelan Amazon. J Ethnobiol. 2009; 29(1):113–128. <u>http://www.bioone.org/doi/abs/10.2993/0278-0771-29.1.113</u>
- 55. Fischer ARH, Frewer LJ. Consumer familiarity with foods and the perception of risks and benefits. Food Qual Prefer. 2009; 20:576–585. https://doi.org/10.1016/j.foodqual.2009.06.00 8
- 56. Müller A, Evans J, Payne CLR, Roberts R. 'Entomophagy and power', J Insects as Food and Feed. 2016; 2(2):121–36; https://doi.org/10.3920/jiff2016.0010.
- 57. Kinyuru J, Kenji G. Njoroge M. Process Development, Nutrition and Sensory Qualities of Wheat Buns Enriched with Edible Termites from Lake Victoria Region, Kenya. African Journal of Food, Agriculture, Nutrition and Development. 2009, 9, 1739-50.
- Ruby M, Rozin P, Chan C. 'Determinants of willingness to eat insects in the USA and India', J Insects as Food and Feed. 2015; 1:3, 215–25. <u>https://doi.org/10.3920/jiff2015.0029</u>
- Rumpold BA, Schluter O K. 'Nutritional composition and safety aspects of edible insects' Mol Nutr Food Res. 2013; 57:5, pp. 802–23.

https://doi.org/10.1002/mnfr.201200735

60. De Foliart GR. The human use of insects as a food resource: A bibliographic account in

progress. 2002. Available from:

<http://labs.russell.wisc.edu/insectsasfood/the -human-use-of-insects-asa-food-resource/>. Accessed: October 27, 2022.

- 61. Chakravorty J, Ghosh S, Meyer-Rochow V.
 Comparative Surveys of Entomophagy and Entomotherapeutic Practices among Six Tribes of Eastern Arunachal Pradesh (India).
 Journal of Ethnobiology and Ethnomedicine.
 2013; 9:1-12. https://doi.org/10.1186/1746-4269-9-50
- 62. Hoek A. Will Novel Protein Foods Beat Meat? Consumer Acceptance of Meat Substitutes: A Multidisciplinary Research Approach. 2010; PhD Dissertation, Wageningen University.
- Chia SY, Tanga CM, van Loon JJ, Dicke M. Insects for sustainable animal feed: Inclusive business models involving smallholder farmers. Curr. Opin. Environ. Sustain. 2019; 12:296–313.

https://doi.org/10.1016/j.cosust.2019.09.003

- 64. Heckmann LH, Andersen JL, Eilenberg J, Fynbo J, Miklos R, Jensen A, Norgaard J, Roos N. A case report on in valuable: Insect value chain in a circular bioeconomy. J. Insects Food Feed. 2019; 5:9–13. https://doi.org/10.3920/jiff2018.0009
- 65. Belluco S, Losasso C, Maggioletti M, Alonzi CC, Paoletti, MG, Ricci A. Edible insects in a food safety and nutritional perspective: a critical review. Compr. Rev. Food Sci. Food Saf. 2013;12 (3):296–313.

http://doi.org/10.1111/1541-4337

- Hartmann C, Shi J, Giusto A, Siegrist M.
 'The psychology of eating insects: A crosscultural comparison between Germany and China', Food Qual Prefer. 2015; 44, 148–56.
- 67. Walia K, Kapoor A, Farber JM. Qualitative risk assessment of cricket powder to be used to treat undernutrition in infants and children in Cambodia, Food Control. 2018; 92, 169 182; doi: 10.1016/j.foodcont. 2018.04.047.
- Césard N, Komatsu S, Iwata A. (2015). Processing insect abundance: trading and fishing of zazamushi in Central Japan (Nagano Prefecture, HonshūIsland). Journal of Ethnobiology and Ethnomedicine. 2015; 11, 78, doi10.1186/s13002-015-0066-7
- 69. Yen AL. Edible insects: traditional knowledge or western phobia? (Special Issue: Trends on the edible insects in Korea and abroad.). Entomol Res. 2009; 39:289–298. https://doi.org/10.1111/j.1748-5967.2009.00239.x
- 70. Deroy O, Reade B, Spence C. The insectivore's dilemma, and how to take the West out of it. Food Qual Prefer. 2005; 44: 44–55.
 https://doi.org/10.1016/j.foodqual.2015.02.00
 7
- 71. Martins Y, Pliner P. "Ugh! That 's disgusting!": identification of the characteristics of foods underlying rejections based on disgust. Appetite. 2005; 46 (1), 75–85

(http://doi.org/10.1016/j.appet.2005.09.001).

- 72. Finke MD. Nutrient Content of Insects.
 Encyclopedia of Entomology. 2005; 1563– 1575. doi:10.1007/0-306-48380-7_2920
- 73. Jayasinghe DM. Diva Osu Diva Bojun.Kandy, Sri Lanka: Seetha Press. 1976; 66–73.
- 74. Tisera HM. Eth beheth saha Aharaya pilibanda upades. Colombo, Sri Lanka: Samajaya saha Samayika Kendra Publishers. 2000; 15–23.
- 75. Tan HSG, van den Berg E, Stieger M. The influence of product preparation, familiarity and individual traits on the consumer acceptance of insects as food. Food Qual Prefer. 2016; 52, 222–231.
- 76. Kennedy OP, Julius JO, Robert M, John NK. Consumer Acceptance of Edible Insects for Non-Meat Protein in Western Kenya. Paper Prepared for Presentation at the 5th African Association of Agricultural Economists (AAAE) Conference at the United Nations Conference Center, Addis Ababa-Ethiopia: September 23-26, 2016.
- 77. Looy H, Dunkel F, Wood J. How Then Shall We Eat? Insect-Eating Attitudes and Sustainable Foodways. Agriculture and Human Values. 2014; 31(1), 131–141
- 78. Dupont J, Fiebelkorn F. Attitudes and acceptance of young people toward the consumption of insects and cultured meat in Germany. Food Qual Prefer. 2020; 85:103983. doi:

10.1016/j.foodqual.2020.103983

 Verbeke W. Profiling consumers who are ready to adopt insects as a meat substitute in a Western society. Food Qual Prefer. 2015; 39, 147–155

- Muhammad R, Abdullah KM, Zahari MSM, Sharif MSM. Revealing the Scenario of Food Neophobia among Higher Learning Institution Students from Klang Valley, Malaysia. Procedia Soc. Behav. Sci. 2015; 170, 292–299.
- 81. Orkusz A, Wioletta W, Joanna H, Arkadiusz P, Magdalena K. Consumers' Attitudes
 Facing Entomophagy Polish Case
 Perspectives. International Journal of
 Environmental Resources. 2020; 17(7), 2427;
 https://doi.org/10.3390/ijerph17072427